





### **NUMBER OF BUTTONS**

Queen:14

King: 18

Double: 12

King Single: 10

Single:8

TWO ROWS




## **PORTSEA**

Simple design and lightweight makes installation easier. Most economical of the range.







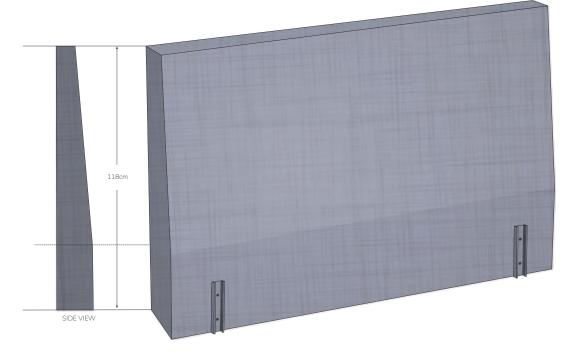
Single	Long single	King single	Double	Queen	King	Custom size
105cm	105cm	120cm	151cm	166cm	196cm	Available

# **NOWRA**

A basic yet thoughtful contemporary design. Thin at the top, gradually becoming wider.







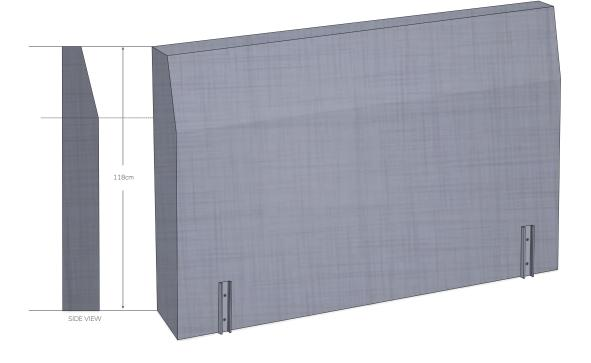
Single	Long single	King single	Double	Queen	King	Custom size
105cm	105cm	120cm	151cm	166cm	196cm	Available

# **HASTINGS**

A contemporary design if it's against a wall, it's perfect to sit against while reading.







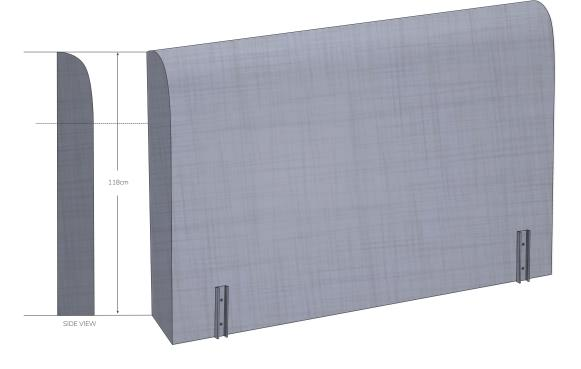
Single	Long single	King single	Double	Queen	King	Custom size
105cm	105cm	120cm	151cm	166cm	196cm	Available

# **LORNE**

Elegant design with a round curve at the top. Suits all bedrooms.







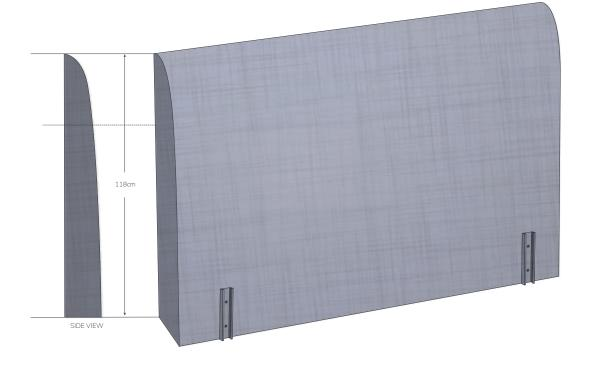
Single	Long single	King single	Double	Queen	King	Custom size
105cm	105cm	120cm	151cm	166cm	196cm	Available

## **TARLEE**

Modern design with extended slope. Suits all demographics.







Single	Long single	King single	Double	Queen	King	Custom size
105cm	105cm	120cm	151cm	166cm	196cm	Available

## **FABRIC OPTIONS**


#### **BAXTER** (Buttons N/A)

Backed with polyester so has a thicker substantial look.



### **WARWICK** (Buttons N/A)

Rub tested commercial grade fabric from an iconic Australian owned fabric supplier.



**LUNAR**Simple yet stylish, The lunar range is value for money.



## **FABRIC OPTIONS**

#### **SUEDE**

Soft to touch and hard wearing.



#### **SUEDE VELVET**

Soft and lusurious in timeless colour options.





Manufacturer of mattresses, bases and bed heads; importer of mattresses, adjustable bases, pillows and manchester.